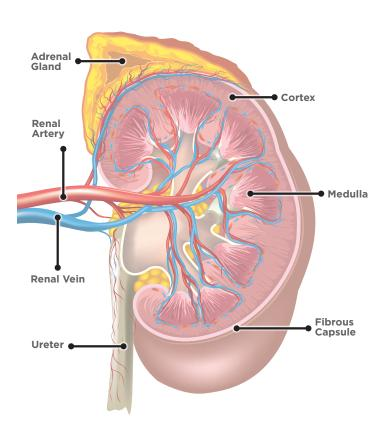
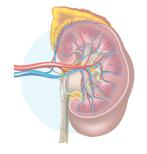


# **Understanding Your Kidney Cancer**

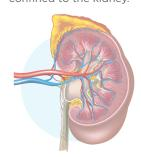
### **Anatomy of a Healthy Kidney**



### **Stages of Renal Cell Carcinoma**

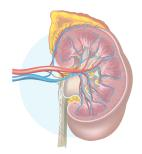


Stage I\*
The primary tumour is 7 centimeters or less and is confined to the kidney.



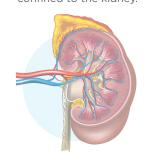
Stage III\*

The primary tumour has spread to at least one nearby lymph node or into a major neighbouring blood vessel but not to other organs.



Stage II\*

The primary tumour is larger than 7 centimeters and is confined to the kidney.



Stage IV\*
The tumour may be any size and may or may not have spread to lymph nodes but has spread to other organs such as the lungs or liver.

#### **Notes**

\*Health Care Provider to indicate your stage and location of tumour

kidneycancercanada.ca | 1-866-598-7166

Cancer Kidney Cancer Canada Get in touch	
INFORMATION • SUPPORT • ADVOCACY	

# **Understanding Your Kidney Cancer**

### **Types of Kidney Cancer**

#### Renal cell carcinoma (adenocarcinoma)

☐ Clear cell	☐ Chromophobe		
☐ Papillary	□ Collecting Duct		
☐ Unclassified renal cell	☐ Other		
Other cancerous kidney tumours			
☐ Transitional cell carcino	oma		
☐ Wilms tumour			

### **Tumour Staging (TNM Staging)**

Staging is the process of finding out how far the cancer has spread. Your care and prognosis (outlook) depend, to a large extent, on the cancer's stage. The TNM system describes three key pieces of information:

size of the main (primary) tumour.

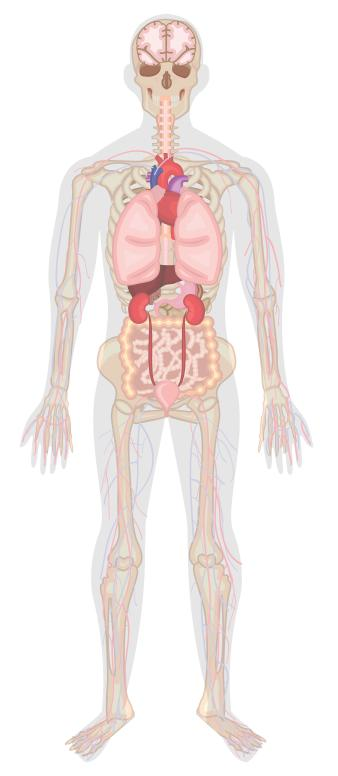
☐ Renal sarcoma

- extent of spread to nearby (regional) lymph nodes. Lymph nodes are small bean-shaped collections of immune system cells, which are important in fighting infections. If the lymph nodes are abnormally enlarged, they may be infiltrated with tumour cells.
- whether the cancer has spread (metastasized) to other parts of the body.

Numbers or letters appear after T, N and M to provide more details about each of these factors. The numbers O through 4 indicate increasing severity. The letter X means "cannot be assessed because the information is not available."

T	N	M

Once the T, N and M categories have been determined, this information is combined to assign an overall stage of I, II, III or IV. Patients with lower stage numbers tend to have a better prognosis (please see the other side of this sheet).



Cancer Kidney Cancer

**Get in touch** 

**INFORMATION • SUPPORT • ADVOCACY** 

kidneycancercanada.ca | 1-866-598-7166